# Texas HIV Medication Program Update

Rachel Sanor, LMSW, MBA
Director
HIV Care and Medications Unit



# Texas HIV Medication Program (THMP) Update

- TakeChargeTexas
- THMP Participating Pharmacies
- Pharmacy Shipments
- Demographics and Actuarial Projections
- Staffing
- Application Processing



# TakeChargeTexas (TCT)

## TCT Applications Submitted Quarterly September 1, 2023 – November 30, 2023

#### **Client Portal**

- Total number of applications submitted through the client portal: 363
- Total number of THMP applications submitted: 329 (91%)
- Total number of applications submitted for both Care and THMP: 250 (69%)

## **Agency Portal**

- Total number of applications submitted through the agency portal: 15,133
- Total number of THMP applications submitted: 11,349 (75%)
- Total number of applications submitted for both Care and THMP: 8,189 (54%)



Texas Department of State Health Services

#### **THMP Clients**

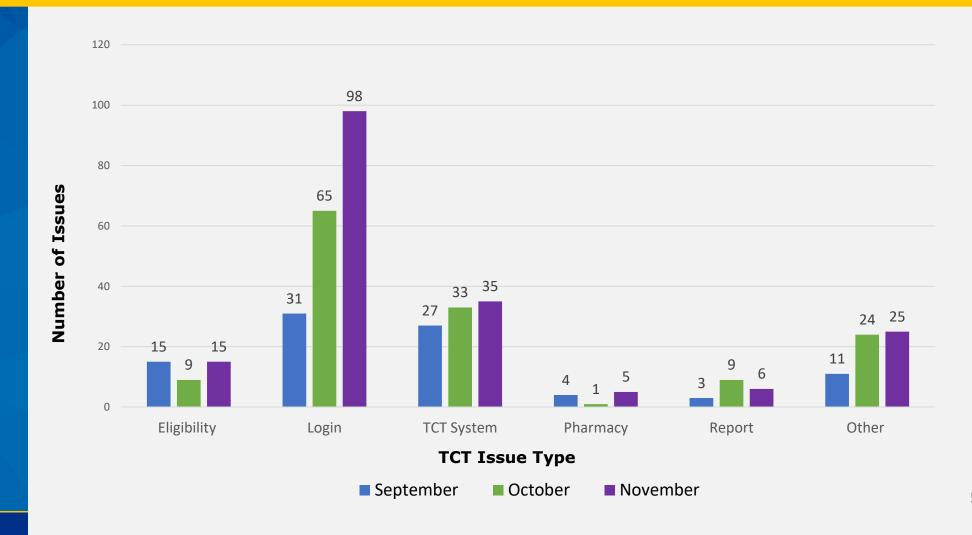
Total number of approved THMP applications: 8,515

### Pharmacy

Total number of order batches: 1,409

Total number of medications orders: 38,373

## Quarterly TCT Helpdesk Support Issue Types September 1, 2023 – November 30, 2023





# TCT Applications Submitted Annually December 1, 2022 – November 30, 2023

#### **Client Portal**

- Total number of applications submitted through the client portal: 2,529
- Total number of THMP applications submitted: 2,315 (92%)
- Total number of applications submitted for both Care and THMP: 1,844 (73%)

## **Agency Portal**

- Total number of applications submitted through the agency portal: 60,588
- Total number of THMP applications submitted: 44,636 (74%)
- Total number of applications submitted for both Care and THMP: 32,708 (54%)



Texas Department of State Health Services

#### **THMP Clients**

Total number of approved THMP applications: 20,558

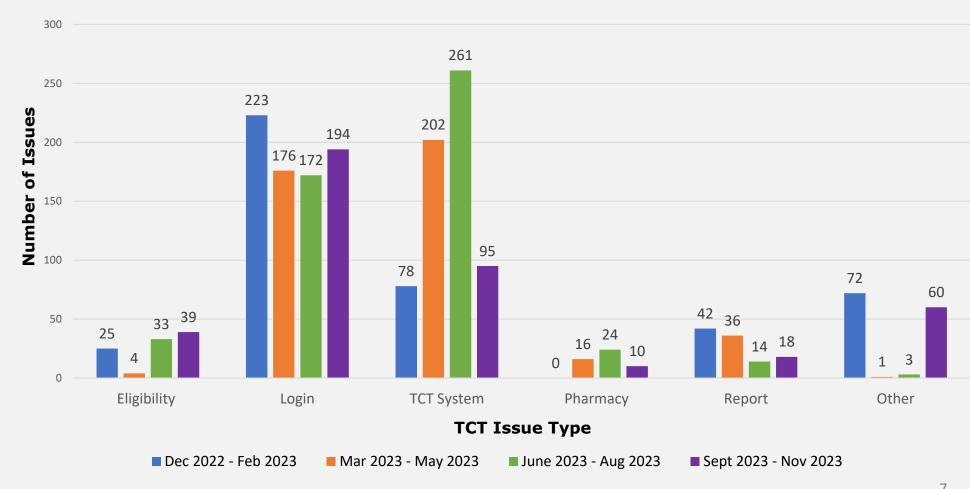
### Pharmacy

Total number of order batches: 5,269

Total number of medication orders: 139,755

# Annual TCT Helpdesk Support Issue Types by Quarter

December 1, 2022 – November 30, 2023





# **THMP Participating Pharmacies**

## **THMP Participating Pharmacies**

- THMP currently has 544 Texas pharmacies signed up to participate.
- You can find the list of participating pharmacies on the THMP Participating Pharmacy Information webpage at: <a href="mailto:dshs.texas.gov/hivstd/meds/pharmacy.shtm">dshs.texas.gov/hivstd/meds/pharmacy.shtm</a>.
- To participate in THMP, a pharmacy must:
  - ► Have a license in good standing with the Texas State Board of Pharmacy;
  - Be open to the general public; and
  - ▶ Be in an area not currently served by a participating pharmacy.



## **How to Enroll a Pharmacy**

- Interested pharmacies must submit the Request to Participate Form and the Vendor Information Form. You can find these forms on the THMP Participating Pharmacy Information page.
- If the interested pharmacy is in an area that already has a THMP-participating pharmacy, the interested pharmacy may include a letter of justification from the organization that would like to refer clients there.
- If your pharmacy qualifies to become a THMP-participating pharmacy, you will receive a Memorandum of Agreement at the email address you provide. If your pharmacy does not qualify, you will receive a letter detailing the reasons for denial.
- The THMP Participating Pharmacy Information webpage includes links to the Pharmacy Guidelines and Frequently Asked Questions.



## **Contacting THMP**

• To contact THMP, pharmacies can call 1-800-255-1090 and select the Participating Pharmacy option, or email <a href="Medication@dshs.texas.gov">Medication@dshs.texas.gov</a>.

• Do not include a client's protected health information in emails.



# **Pharmacy Shipment Update**

## **Pharmacy Shipment Update**

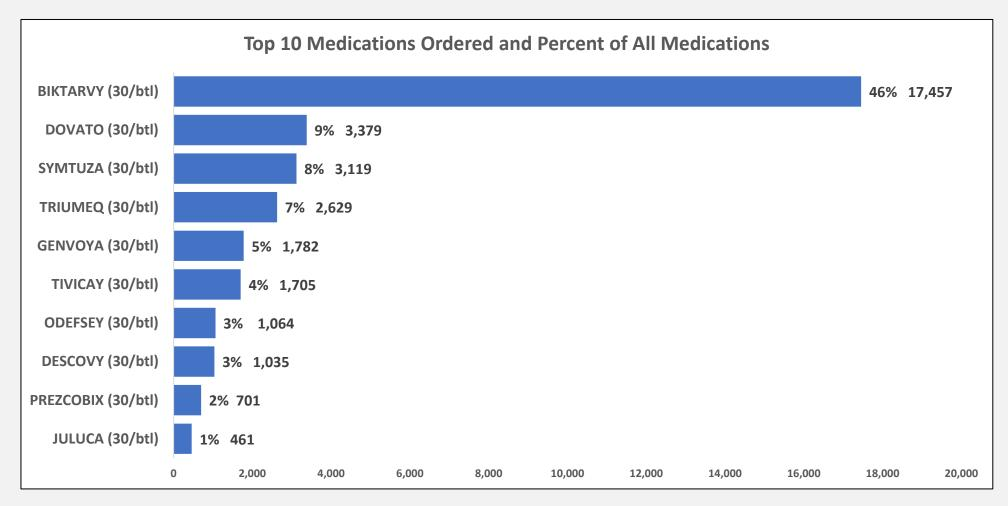
- The shipping vendor delivers shipments to the main mail room for government and hospital facilities.
- Staff at these facilities need to pick up the shipment from the main mail room area.
- THMP staff receive daily shipping reports.

- DSHS Pharmacy staff now meet with the shipping vendor quarterly to resolve issues more quickly.
- The TCT enhancement will allow pharmacy staff to confirm the receipt of shipments with the pharmacy portal rollout.
- THMP staff receive monthly batch file error reports.



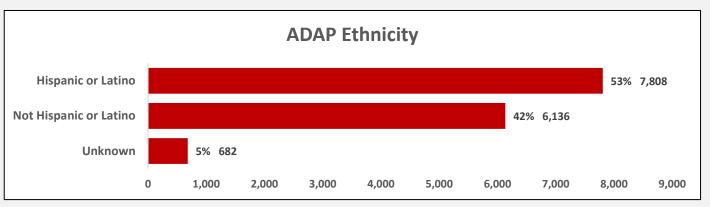
# Demographics and Actuarial Projections

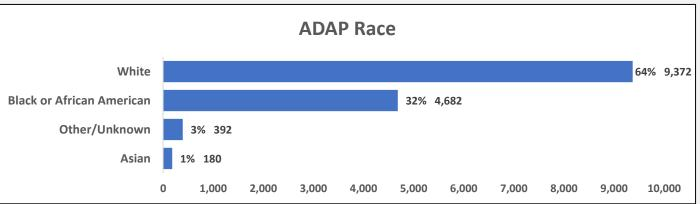
# THMP Medications: September 2023 – November 2023 – Total = 37,902

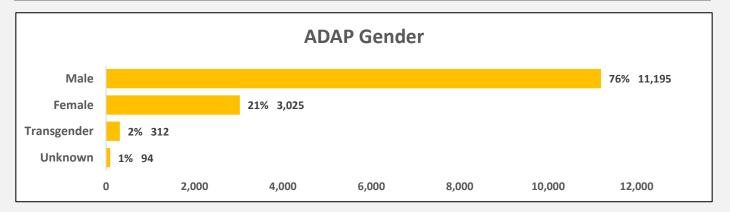




## ADAP Demographics: September 2023 – November 2023 Total Clients with Medications Filled = 14,626

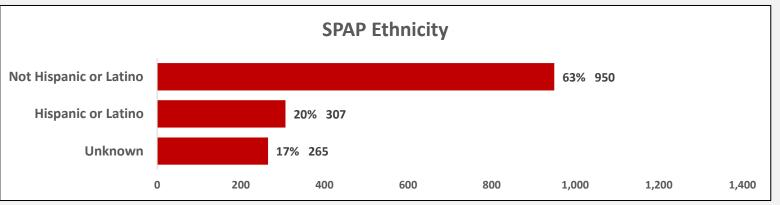


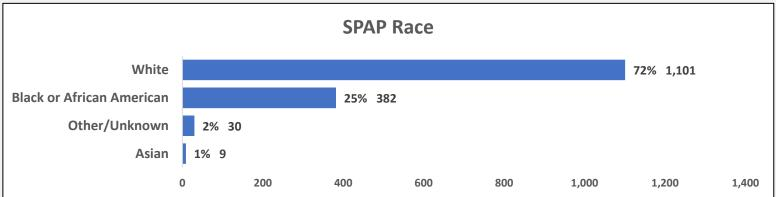


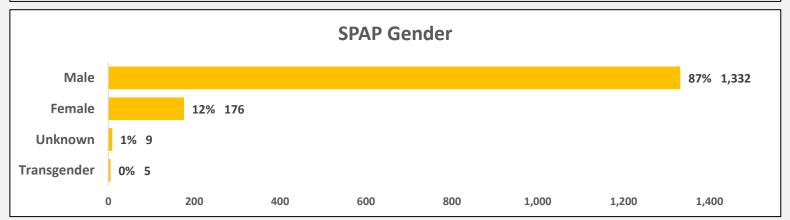




## SPAP Demographics: September 2023 – November 2023 Total Clients with Medications Filled = 1,522

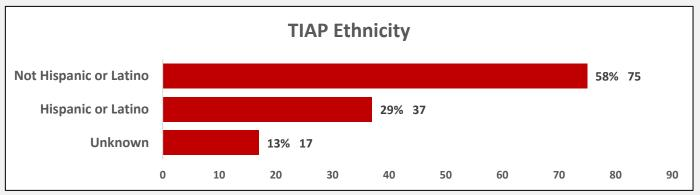


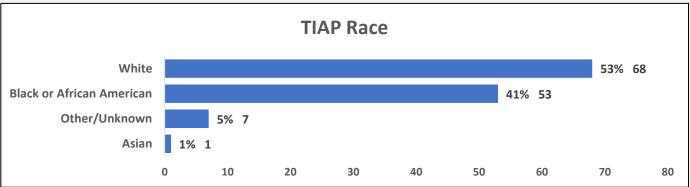


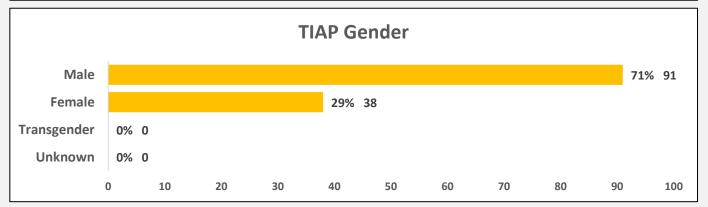




## TIAP Demographics: September 2023 – November 2023 Total Clients with Medications Filled = 129









#### **ADAP Data**

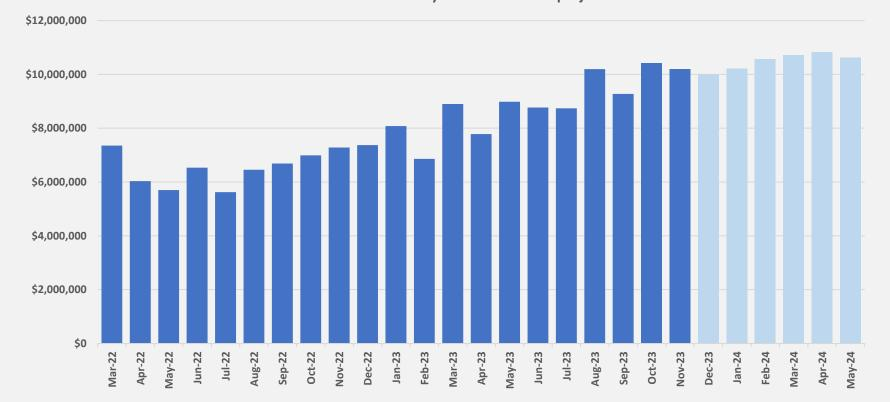
#### **Total Clients, Average Cost of Client, and Total Cost Per Year \***

\* Data for 2024 - 2027 are Based on Projections

Fiscal Year Total Clients	2022 15,210	2023 18,207	2024 21,917	2025 22,136	2026 22,136	2027 22,136
Average Cost Per Client	\$5,181	\$5,308	\$5,719	\$5,979	\$5,979	\$5,979
Total Cost per Year	\$78,802,993	\$96,646,562	\$125,342,340	\$132,347,113	\$132,347,113	\$132,347,113

#### **Cost of Medications**

Data for Dec 2023 and beyond are based on projections





Texas Department of State Health Services

**Historical Costs Projected Costs** 

#### **SPAP Data**

#### Total Clients, Average Cost of Client, and Total Cost Per Year \*

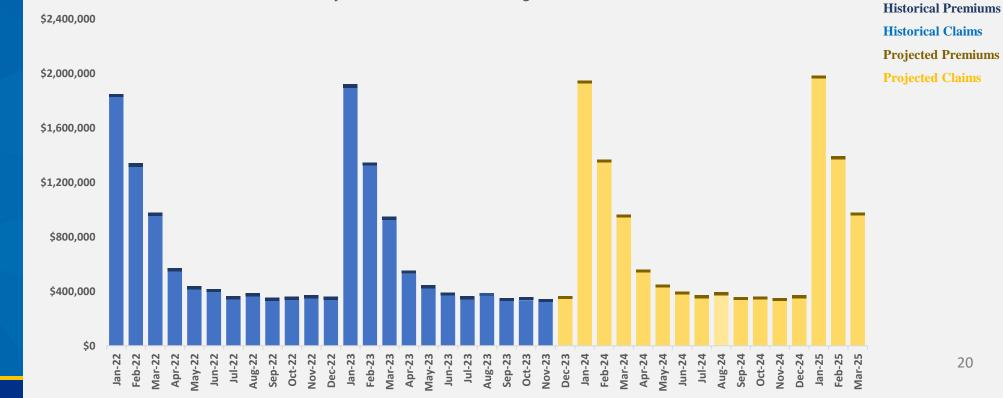
\* Data for 2024 - 2027 are Based on Projections

Fisc	cal	Year
Total	Cli	ents
<b>/</b>	ve	rage
Month		
		lient
Total C	OS	
		Year

r	2022	2023	2024	2025	2026	2027
S	1,787	1,722	1,649	1,649	1,649	1,649
t	\$351	\$365	\$385	\$392	\$399	\$406
r r	\$7,519,290	\$7,535,130	\$7,622,421	\$7,759,624	\$7,899,298	\$8,041,485

#### **Actual and Projected Total Cost by Month**

Projected data for Dec 2023 Through Mar 2025





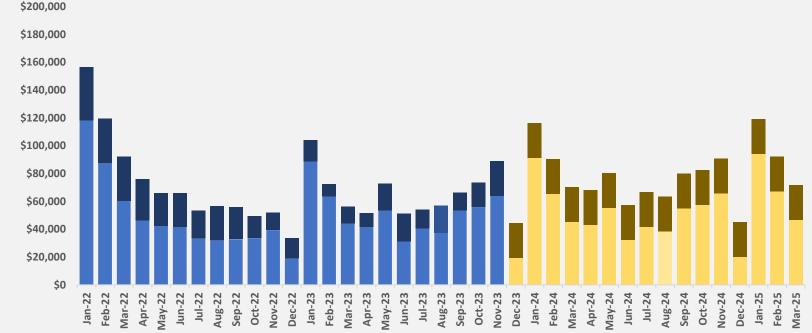
## TIAP Data Total Clients, Average Cost of Client, and Total Cost Per Year \*

\* Data for 2024 - 2027 are Based on Projections

Fiscal Year	2022	2023	2024	2025	2026	2027	
Total Clients Average	273	182	207	209	211	213	
Monthly Cost per Client Total Cost per	\$327	\$325	\$357	\$369	\$373	\$377	
Year	\$1,072,777	\$709,360	\$885,286	\$923,151	\$941,982	\$961,382	

#### **TIAP Actual and Projected Total Cost by Month**

Projected data for Dec 2023 Through Mar 2025

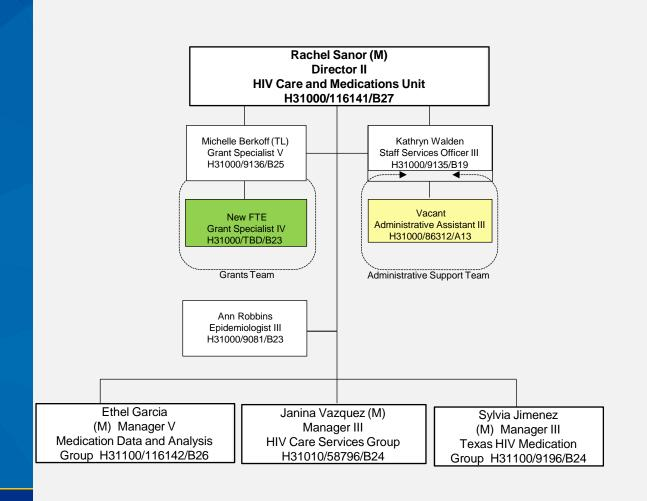


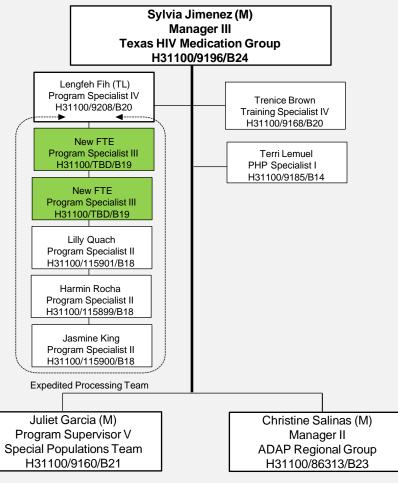
Historical Premiums
Historical Claims
Projected Premiums
Projected Claims



# Staffing

## **THMP Staff Updates**







Texas Department of State Health Services

Updated: January 5, 2024

# **Application Processing**

## **Application Processing Update**

Application Type	New	Self- Attestation	Renewals
Processing on time?			
Applications backlogged	0	0	0
Date Processing	1/5/2024	December Due Dates	December Due Dates
Target Processing Date	12/27/2023	December Due Dates	December Due Dates

