

DSHS Arbovirus Activity Report Week #36 (ending September 5, 2014) Report Date: September 9, 2014

Table 1. Arbovirus Activity Summary, Texas, Weeks 1-36

				Human									
Virus	DSHS Lab Reports	Non-DSHS Lab Reports	TOTAL (MOSQUITO POOLS)	Avian	Equine	Fever	Neuroinvasive	Hemorrhagic Fever	TOTAL (HUMAN)	Deaths	PVD‡	TOTAL	
CHIKV*						19			19			19	
DENV*						10			10			10	
EEEV					1							1	
SLEV	3	1	4									4	
WNV	241	1432	1673	69	1	26	44		70	1	34	1813	
TOTAL REPORTS	244	1433	1677	69	2	55	44	0	99	1		1847	

CHIKV - Chikungunya Virus

DENV - Dengue Virus

EEEV - Eastern Equine Encephalitis Virus

SLEV - Saint Louis Encephalitis Virus

WNV - West Nile Virus

*All reported cases are imported.

‡PVD - Presumptive viremic blood donors are people who had no symptoms at the time of donating blood through a blood collection agency, but whose blood tested positive when screened for the presence of West Nile virus. Unless they meet the case reporting criteria, they are not counted as a case for official reporting purposes and are not included in the "total reports" column.

Table 2. Arbovirus Activity by County, Weeks 1-36

County	CHIKV*		DENV*		EEEV			SL	SLEV			COUNTY						
																TOTAL**		
	M	Н	М	Η	М	E	Н	М	Н	М	Α	E	WNF	WNND	PVD‡	TOTAL		
Angelina														1	1	1	1	
Bell															1			
Bexar		3															3	
Bowie															1			
Brazoria		1								16			3	2		5	22	
Brazos										9							9	
Burleson										2							2	
Cass						1											1	
Collin		1		1						2							4	
Crosby															1			
Dallas		2								94			4	2		6	102	
Denton				1						12							13	
El Paso				1				2		1			5	1		6	10	
Ellis													1			1	1	
Fort Bend										5			1	1		2	7	
Freestone				1													1	
Galveston				1						4				1	1	1	6	
Gonzales		1															1	
Grimes													1			1	1	
Grayson										1							1	
Hardin															1			
Harris		4		1				1		1204	69		5	15	16	20	1299	
Hidalgo															1			
Jefferson								1		1							2	
Johnson										1							1	
Leon														1		1	1	
Liberty														2		2	2	
Lubbock													1	1	1	2	2	
Madison												1					1	
Midland		1															1	
Montgomery		1		1						176			2	12	5	14	192	
Nueces				1										1		1	2	
Orange										1					1		1	
Parker													1			1	1	
Potter															1			
Tarrant		2								139			1	3	1	4	145	
Tom Green				1											2		1	
Travis		2		1						4			1			1	8	

County	CHIKV*		DENV*		EEEV			SLEV		WNV							
											А	E			COUNTY		
	M	Н	М	Н	M	Е	Н	М	Н	М			WNF	WNND	PVD‡	TOTAL	TOTAL**
Walker														1		1	1
Wichita										1							1
Williamson		1															1
Total Number of Reports		19		10		1		4		1673	69	1	26	44	34	70	1847

M-mosquito A-avian E-equine H-human

CHIKV - Chikungunya Virus

DENV - Dengue Virus

EEEV - Eastern Equine Encephalitis Virus

SLEV - Saint Louis Encephalitis Virus

WNV - West Nile Virus

WNF - West Nile Fever

WNND - West Nile Neuroinvasive Disease

*All reported cases are imported.

‡Presumptive viremic blood donors (PVDs) are not included in any of the "total columns".

^{**}Total may not equal the sum of the contributing subtotals because some counties will have reports from multiple species and/or for multiple diseases or disease syndromes.

Figure 1. Texas Counties Reporting any WNV Activity, Weeks 1-36

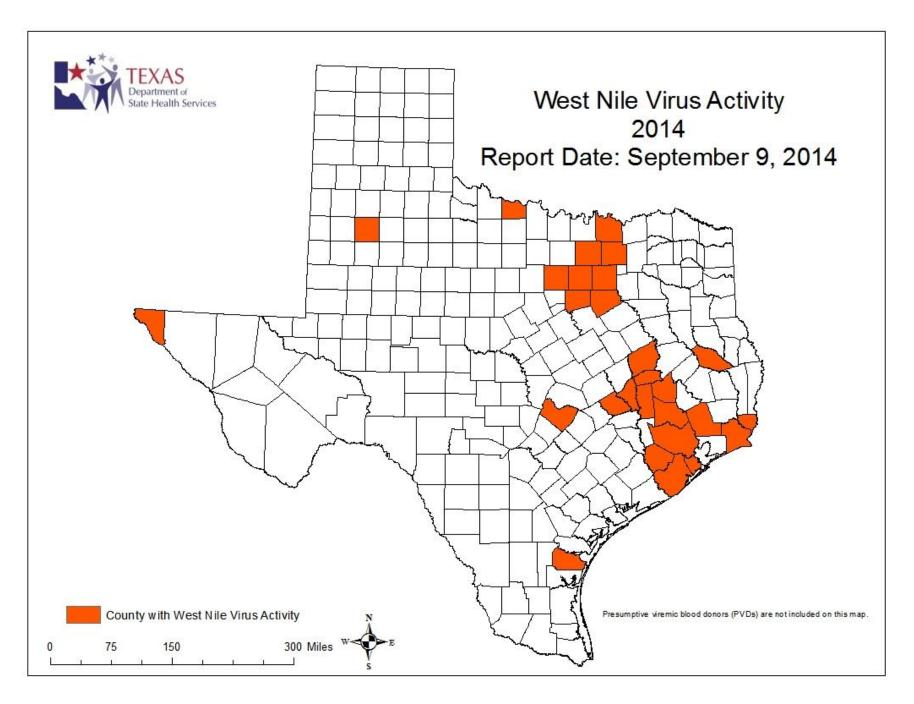


Figure 2. Epidemiologic Curve of Mosquito WNV Activity, 2011-2014

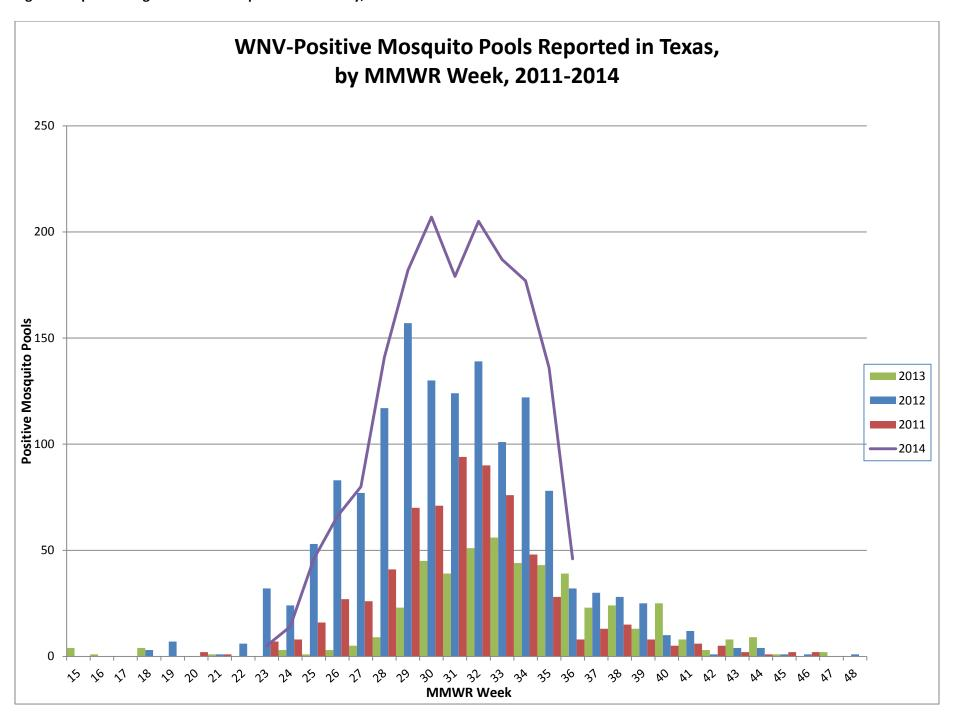
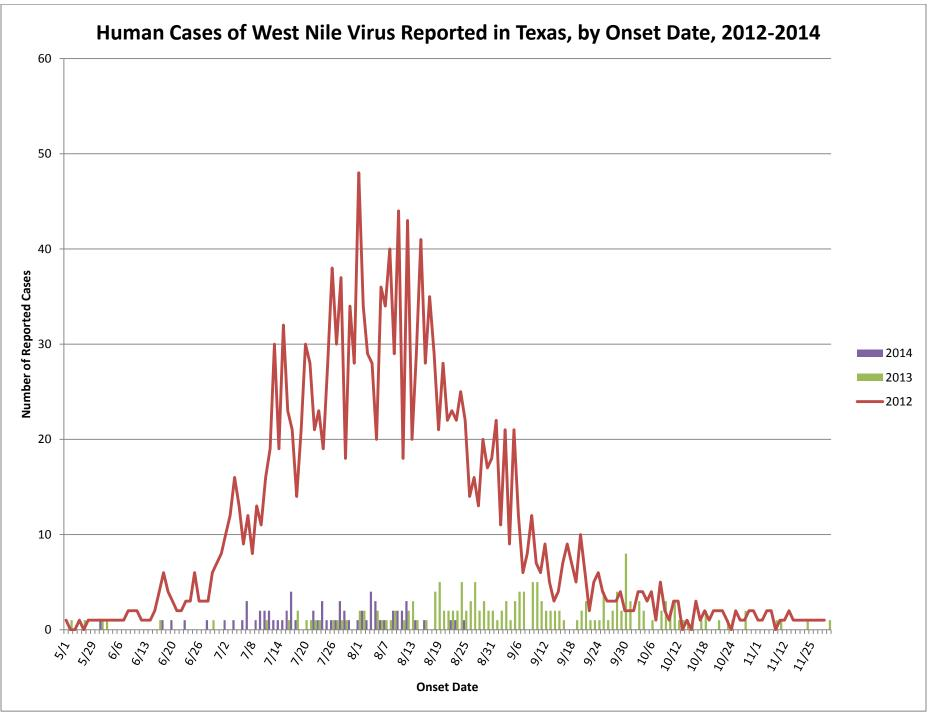


Figure 3. Epidemiologic Curve of Human WNV Activity, 2012-2014



For more detailed information about arboviruses found in Texas, please visit http://www.dshs.state.tx.us/idcu/disease/arboviral/.