

DSHS Arbovirus Activity Report Week #21 (ending May 30, 2015) Report Date: June 2, 2015

Table 1. Arbovirus Activity Summary, Texas, Weeks 1-21

Disease	Positive Mosquito Pools	Avian	Equine	Sentinel Chicken	Human											
					Febrile Illness	Neurologic Illness	Hemorrhagic Fever	TOTAL (HUMAN)	Deaths	PVD‡	TOTAL					
СНІКУ					8			8			8					
DENV					3			3			3					
EEEV								0			0					
SLEV				1				0			1					
WNV	2					1		1			3					
OTHER ARBOVIRUS*	1										1					
TOTAL REPORTS	3	0	0	1	11	1	0	12	0	0	16					

CHIKV - Chikungunya Virus

DENV - Dengue Virus

EEEV - Eastern Equine Encephalitis Virus

SLEV - Saint Louis Encephalitis Virus

WNV - West Nile Virus

*OTHER ARBOVIRUS - Tensaw virus

[‡]PVD - Presumptive viremic blood donors are people who had no symptoms at the time of donating blood through a blood collection agency, but whose blood tested positive when screened for the presence of WNV. Unless they meet the case reporting criteria, they are not counted as a case for official reporting purposes and are not included in the "total reports" column.

Table 2. Arbovirus Activity by County, Weeks 1-21

County	CHIKV*		DENV*		EEEV			SLEV			WNV								OTHER ARBOVIRUS		COUNTY	
						_							_	_		WNF	Н					TOTAL**
	Μ	н	М	н	М	E	SC	Н	м	SC	Н	М	Α	E S	SC		WNND	PVD‡	TOTAL	М	Н	
Dallas		2										1										3
El Paso		1																				1
Fort Bend		1																				1
Galveston										1										1		2
Harris		2		1													1		1			4
Randall				1																		1
Tarrant				1								1										2
Travis		2																				2
Total Number of Reports	0	8	0	3	0	0	0	0	0	1	0	2	0	0	0	0	1	0	1	1	0	16

M - mosquito A-avian E-equine SC- sentinel chicken H- human

CHIKV - Chikungunya Virus

DENV - Dengue Virus

EEEV - Eastern Equine Encephalitis Virus

SLEV - Saint Louis Encephalitis Virus

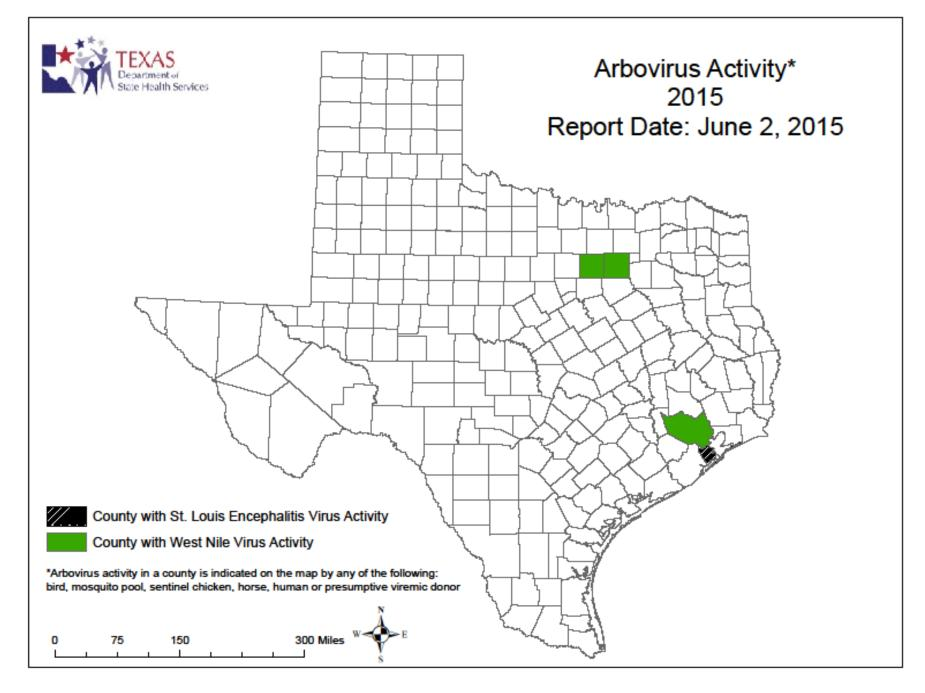
WNV - West Nile Virus

OTHER ARBOVIRUS - Tensaw virus

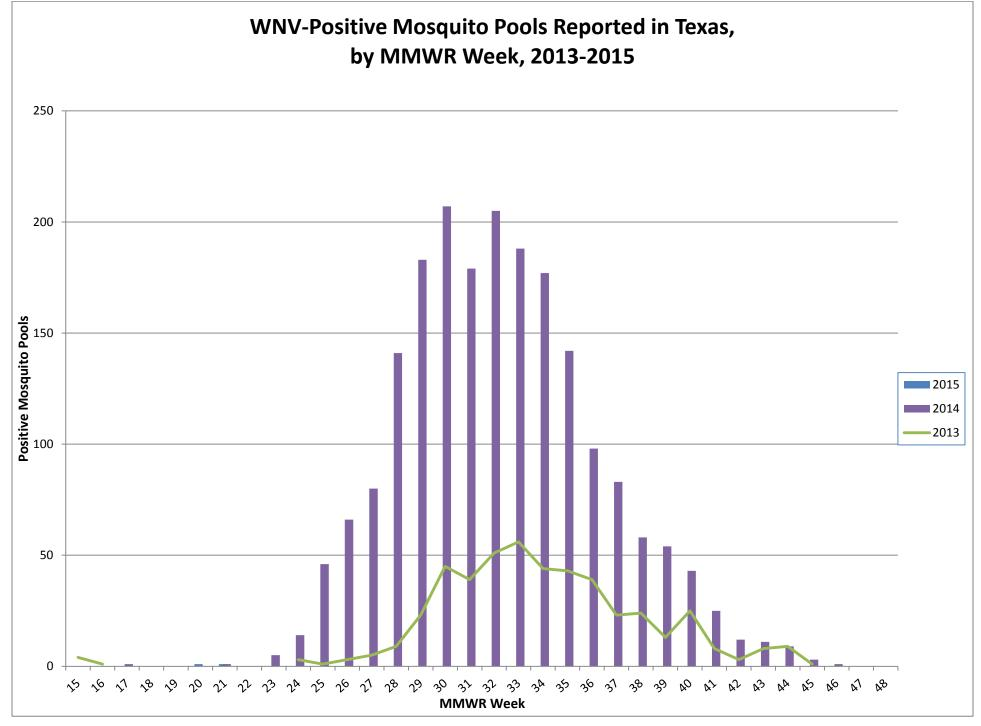
*All reported cases are imported.

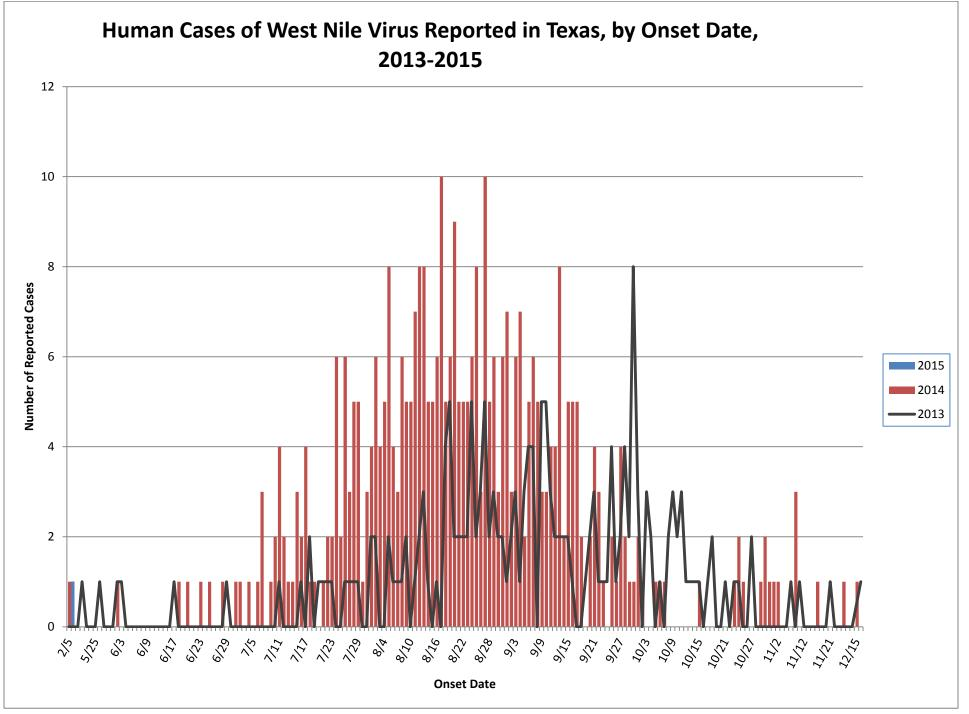
**Total may not equal the sum of the contributing subtotals because some counties will have reports from multiple species and/or for multiple diseases or disease syndromes.

‡Presumptive viremic blood donors (PVDs) are not included in any of the "total columns".



A Texas map showing the names of each County is available at <u>www.dshs.state.tx.us/regions/stregctymap.pdf</u>.





For more detailed information about arboviruses found in Texas, please visit <u>http://www.dshs.state.tx.us/idcu/disease/arboviral/</u>.