

## Texas Department of State Health Services

2023 DSHS Arbovirus Activity Report Week #52 (ending December 30, 2023) Report Date: January 3, 2024

 Table 1. 2023 Arbovirus Activity Summary, Texas, Week 52

Arbovirus				Sentinel			Huma	an					
	Mosquito Pools	Avian	Veterinary	Chicken	Febrile Illness	Neurologic Illness	Severe Dengue						
California Serogroup <sup>1</sup>								0					
Chikungunya								0					
Dengue					45		1	46					
Eastern Equine Encephalitis								0					
St. Louis Encephalitis	13			1				0					
West Nile	913		11	6	24	66		90	6	28			
Zika								0					
TOTAL REPORTS	926	0	11	7	69	66	1	136	6	28			

<sup>1</sup>California Serogroup includes California encephalitis, Jamestown Canyon, Keystone, La Crosse, snowshoe hare, and trivittatus viruses. <sup>2</sup>PVD - Presumptive viremic blood donors are people who had no symptoms at the time of donating blood through a blood collection agency, but whose blood tested positive when screened for the presence of West Nile virus or Zika virus. Unless they meet the case reporting criteria, they are not counted as a case for official reporting purposes and are not included in the "Total (HUMAN)" column.

Note: Human mortality from arboviral conditions is aggregated and reported monthly once documentation has been received and verified.

For more detailed information about West Nile virus, including past weekly and annual reports, please visit <a href="https://www.dshs.texas.gov/mosquito-borne-diseases/dshs-arbovirus-weekly-activity-reports">https://www.dshs.texas.gov/mosquito-borne-diseases/dshs-arbovirus-weekly-activity-reports</a>

For more detailed information about Zika, please visit http://www.texaszika.org/

County	CHI	[KV	D	ENV	ZIKV					
County	М	Н	М	Н	М	Н	PVD			
Bexar				2						
Burnet				1						
Collin				4						
Dallas*				10						
Denton				3						
El Paso				1						
Fort Bend				4						
Galveston				1						
Grimes				1						
Harris				2						
Hays				1						
Hunt				1						
Midland				1						
Montgomery				1						
Refugio				1						
Tarrant				7						
Travis				5						
Total Number of Reports	0	0	0	46	0	0	0			

## Table 2. 2023 Aedes-Associated Arbovirus Activity by County<sup>+</sup>, Week 52

M- mosquito H- human PVD- Presumptive viremic blood donors

CHIKV - Chikungunya Virus

DENV - Dengue Virus

ZIKV - Zika Virus

\* One case acquired by mosquito transmission in Val Verde County

**†**County level data is not reported for conditions with <5 cases reported in a year.

	CAL		EEEV				SLEV			WNV								
County	N.4		NA		<u> </u>		M	66		NA			SC	Н				
	М	Н	М	V	SC	Н	H M	SC	Н	М	A	V		WNF	WNND	PVD‡	TOTAL	
Bell										39				1	1		2	
Bexar										10					4	1	4	
Bosque										0		2					0	
Bowie										0					2		2	
Brazoria										4							0	
Brazos										1							0	
Carson										0						2	0	
Castro										0		1					0	
Collin										15				2		1	2	
Cooke										0		1					0	
Crosby										0				1	1		2	
Dallas										214				6	14	1	20	
Denton										17				1	3	2	4	
El Paso							1			11					4	1	4	
Ellis										7							0	
Franklin										0					1	1	1	
Galveston								1		0			6		1		1	
Gray										0		1					0	
Grayson										2							0	
Gregg										0					1		1	
Hale										0				1			1	
Harris							1			53				1	1	3	2	
Hartley										0						1	0	
Hemphill										0				1			1	
Henderson										0					1		1	
Hockley										0					1		1	
Houston										0		1					0	
Hunt										14					2		2	
Hutchison										0						1	0	
Jefferson										1							0	

## Table 3. 2023 Other Arbovirus Activity by County<sup>+</sup>, Week 52

	1																
Johnson										10							0
Lubbock							3			57					1	5	1
Lynn										0					2		2
Midland										11							0
Montgomery										74				1	3		4
Moore										0						1	0
Ochiltree										0					1		1
Orange										1							0
Potter										12				2		1	2
Randall							6			28		3		4	4	4	8
Roberts										0		1					0
Rockwall										4							0
Smith										0					4		4
Swisher										0					1		1
Tarrant										234				1	8	1	9
Taylor										1					1		1
Terry										1							0
Travis										48				2	1	2	3
Upshur										0					1		1
Wichita							2			9							0
Williamson										35					1		1
Wise										0		1					0
Zavala										0					1		1
Total Number of Reports	0	0	0	0	0	0	13	1	0	913	0	11	6	24	66	28	90

M- mosquito A- avian V- veterinary SC- sentinel chicken H- human WNF- West Nile Fever WNND- West Nile Neuroinvasive Disease PVD-Presumptive viremic blood donors

CAL - California Serogroup Viruses

EEEV - Eastern Equine Encephalitis Virus

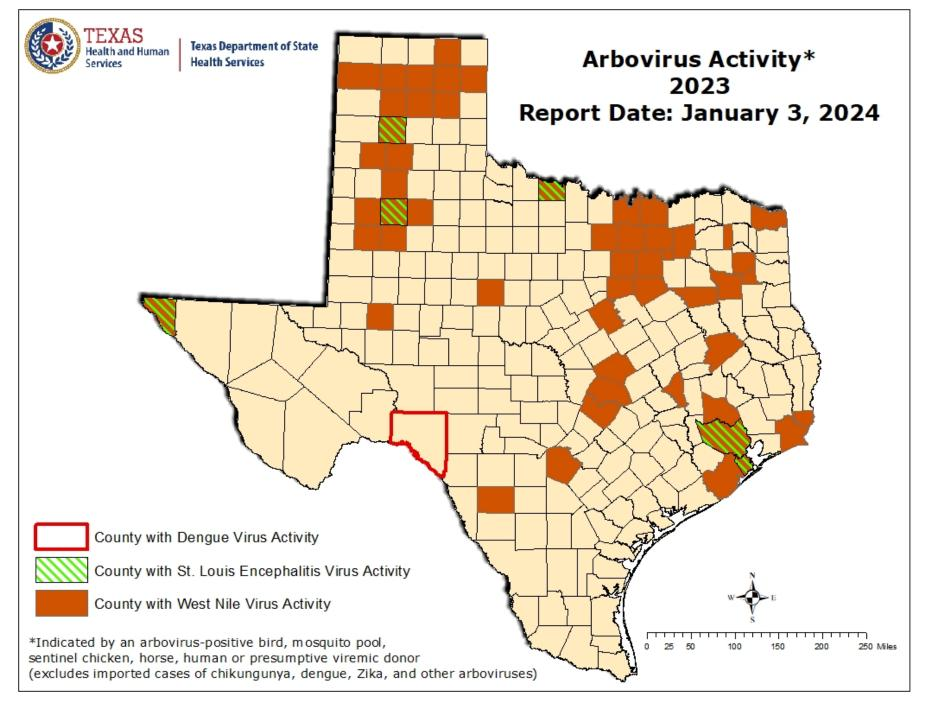
SLEV - St. Louis Encephalitis Virus

WNV - West Nile Virus

<sup>†</sup>County level data is not reported for conditions with <5 cases reported in a year.

**‡**PVDs are not included in the "Total" column.





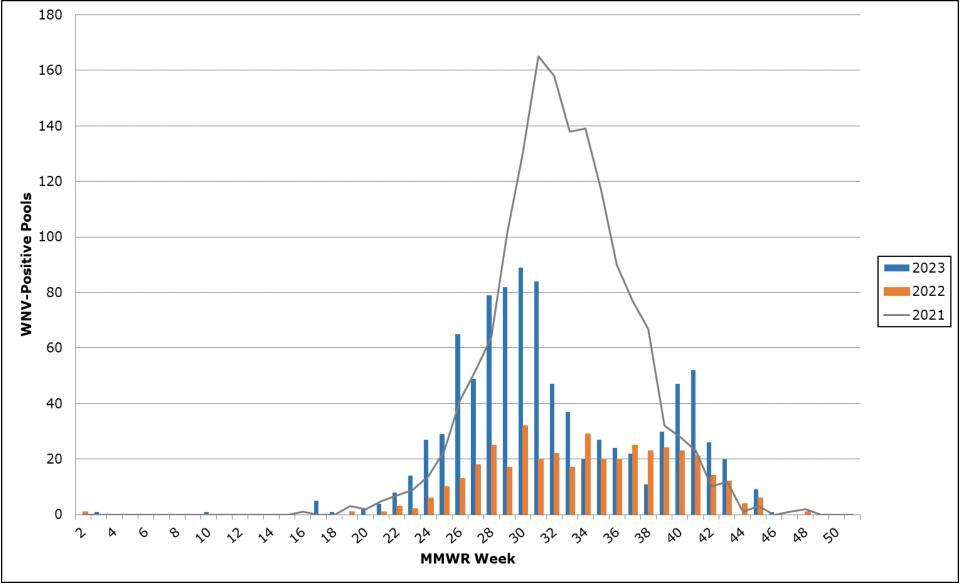
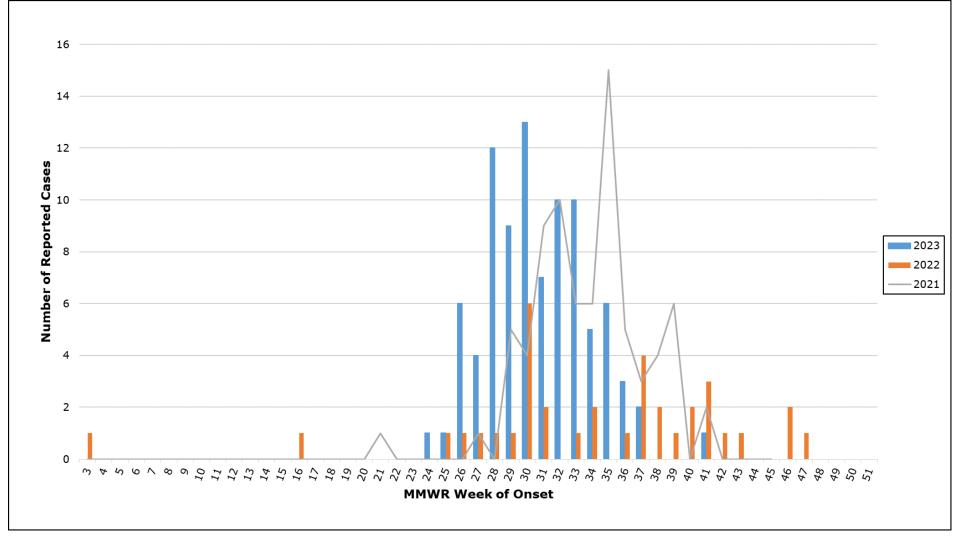


Figure 2. WNV-Positive Mosquito Pools Reported in Texas, by MMWR Week of Collection, 2021-2023, Week 52



## Figure 3. Human Cases of West Nile Virus Reported in Texas, by MMWR Week of Onset, 2021-2023, Week 52