

Texas Department of State Health Services

2023 DSHS Arbovirus Activity Report Week #39 (ending September 30, 2023) Report Date: October 3, 2023

Table 1. 2023 Arbovirus Activity Summary, Texas, Week 39

		Sentinel		Human								
Arbovirus	Mosquito Pools	Avian	Veterinary	Chicken	Febrile Illness	Neurologic Illness	Severe Dengue	TOTAL (HUMAN)	Deaths	PVD ²		
California Serogroup ¹								0				
Chikungunya								0				
Dengue					19		1	20				
Eastern Equine Encephalitis								0				
St. Louis Encephalitis	10			1				0				
West Nile	737		5	6	11	39		50	6	27		
Zika								0				
TOTAL REPORTS	747	0	5	7	30	39	1	70	6	27		

¹California Serogroup includes California encephalitis, Jamestown Canyon, Keystone, La Crosse, snowshoe hare, and trivittatus viruses. ²PVD - Presumptive viremic blood donors are people who had no symptoms at the time of donating blood through a blood collection agency, but whose blood tested positive when screened for the presence of West Nile virus or Zika virus. Unless they meet the case reporting criteria, they are not counted as a case for official reporting purposes and are not included in the "Total (HUMAN)" column.

Note: Human mortality from arboviral conditions is aggregated and reported monthly once documentation has been received and verified.

For more detailed information about West Nile virus, including past weekly and annual reports, please visit <u>https://www.dshs.texas.gov/mosquito-borne-diseases/dshs-arbovirus-weekly-activity-reports</u>

For more detailed information about Zika, please visit http://www.texaszika.org/

Т	able 2. 20)23 Aedes-A	ssociated Arbo	ovirus Activity by	<u>County†, W</u> eek 39

County	CHI	[KV	D	ENV	ZIKV				
County	М	Н	М	Н	М	Н	PVD		
Collin				3					
Dallas*				4					
Fort Bend				3					
Galveston				1					
Montgomery				1					
Tarrant				5					
Travis				3					
Total Number of Reports	0	0	0	20	0	0	0		

M- mosquito H- human PVD- Presumptive viremic blood donors

CHIKV - Chikungunya Virus

DENV - Dengue Virus

ZIKV - Zika Virus

* One case acquired by mosquito transmission in Val Verde County

+County level data is not reported for conditions with <5 cases reported in a year.

Table 3. 2023 Other Arbovirus Activity	by	y County ⁺ , Week 39
--	----	---------------------------------

		AL	EEEV				SLEV			WNV							
County					V SC	Н					_			Н			
	М	Н	М	V			М	SC	Н	М	A	V	SC	WNF	WNND	PVD‡	TOTAL
Bell					-					28					1		1
Bexar										9					3	1	3
Bowie										0					1		1
Brazoria										3							0
Brazos										1							0
Carson										0						2	0
Castro										0		1					0
Collin										10				1		1	1
Crosby										0				1			1
Dallas										194				3	13	1	16
Denton										16					2	2	2
El Paso							1			10					3	1	3
Ellis										6							0
Franklin										0						1	0
Galveston								1		0			6				0
Gray										0		1					0
Grayson										1							0
Harris							1			46				1		3	1
Hartley										0						1	0
Hunt										14							0
Hutchison										0						1	0
Johnson										6							0
Lubbock							3			55					1	5	1
Midland										5							0
Montgomery										49				1	3		4
Moore										0						1	0
Orange										1							0
Potter										8				2		1	2
Randall							5			26		2		1		4	1
Smith										0					1		1
Roberts										0		1					0
Rockwall										1							0

Tarrant										191				1	7	1	8
Taylor]								1					1		1
Travis										27					1	1	1
Wichita										4							0
Williamson										25					1		1
Zavala										0					1		1
Total Number of Reports	0	0	0	0	0	0	10	1	0	737	0	5	6	11	39	27	50

M- mosquito A- avian V- veterinary SC- sentinel chicken H- human WNF- West Nile Fever WNND- West Nile Neuroinvasive Disease PVD- Presumptive viremic blood donors

CAL - California Serogroup Viruses

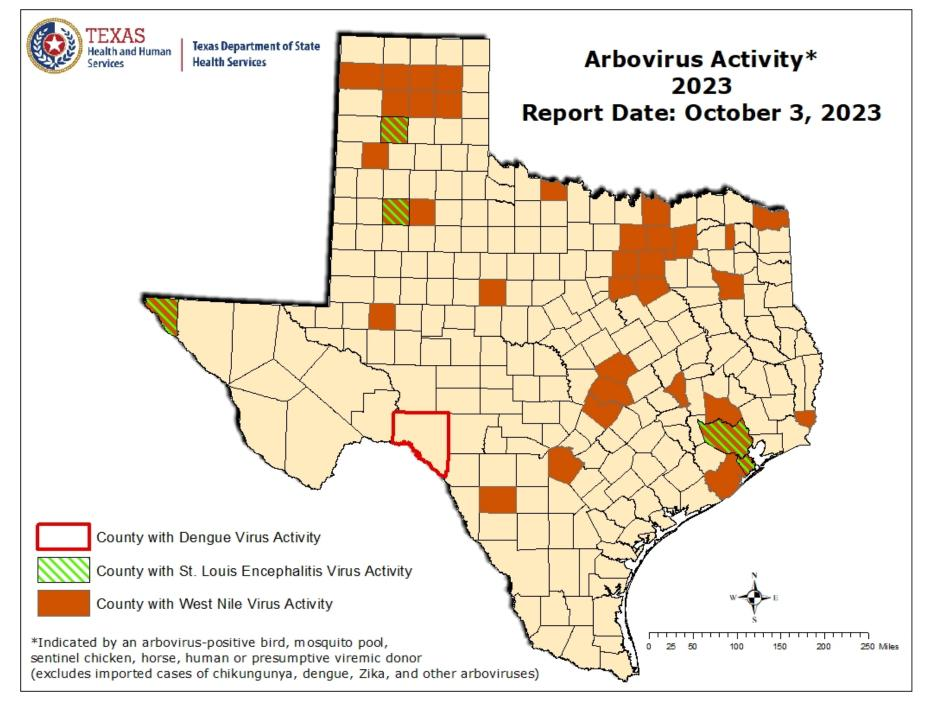
EEEV - Eastern Equine Encephalitis Virus

SLEV - St. Louis Encephalitis Virus

WNV - West Nile Virus

[†]County level data is not reported for conditions with <5 cases reported in a year.

‡PVDs are not included in the "Total" column.



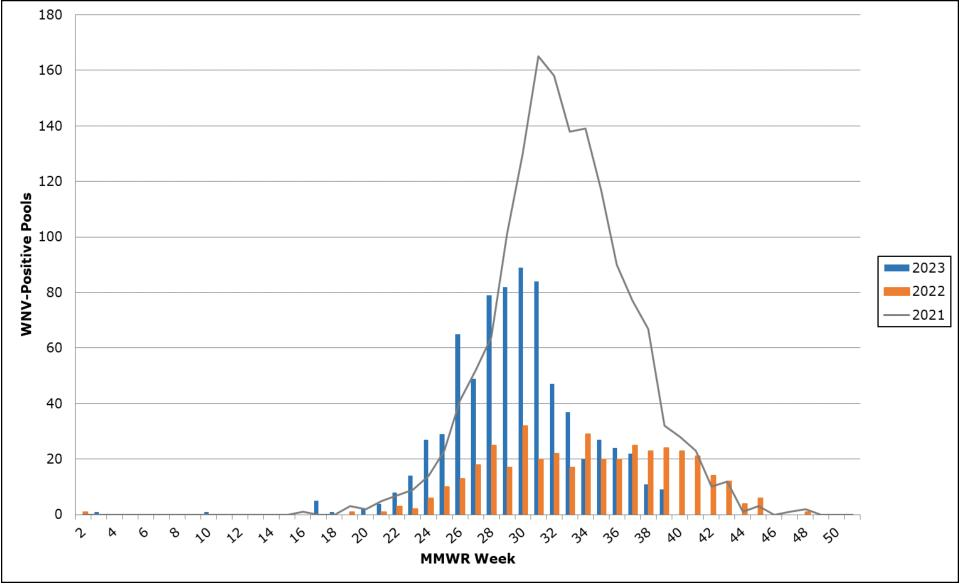


Figure 2. WNV-Positive Mosquito Pools Reported in Texas, by MMWR Week of Collection, 2021-2023, Week 39

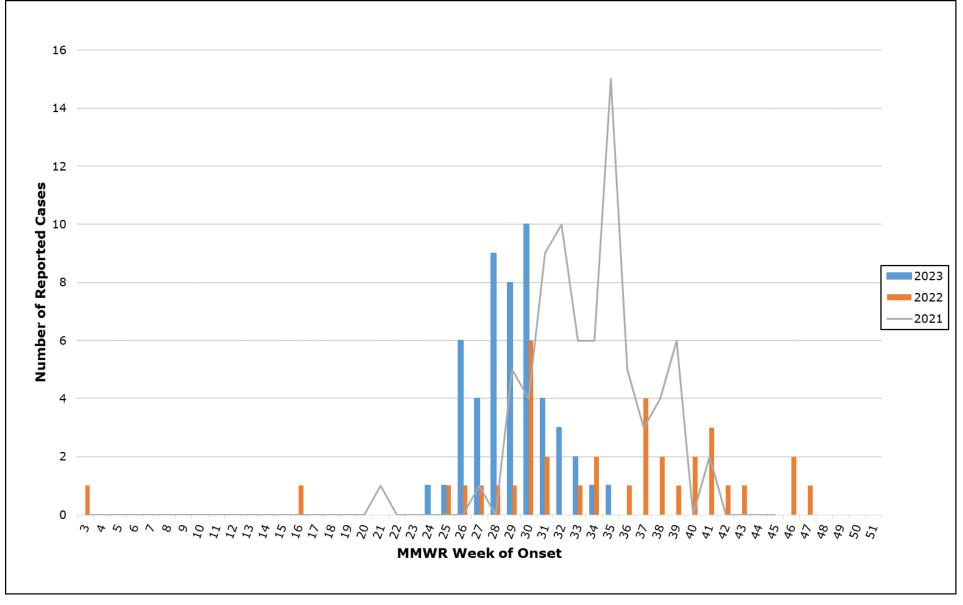


Figure 3. Human Cases of West Nile Virus Reported in Texas, by MMWR Week of Onset, 2021-2023, Week 39