#### How to access a course on CDC TRAIN

Note: If you already have an existing TRAIN account (from any affiliate) log in and skip down Step 3.

## **Step 1: Create CDC Train Account**

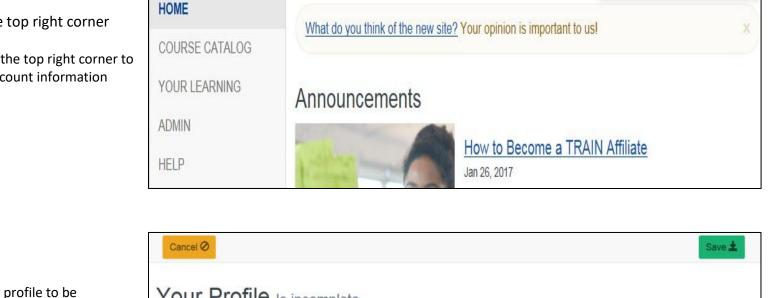
- Go to <u>train.org/cdctrain/</u>
- Select the Create an Account link and follow the prompts to create an account
- Create login name
   Letters and numbers only
   Minimum of four characters
- Create Password
   Must contain at least six characters with at least one capital letter and one number
- Enter your work email address
- Enter your first and last name
- Select your time zone
- Enter your work zip/postal code
- Read and agree to all of CDC TRAIN policies
- Select the **Next Step** button
- You will be prompted to select a more detailed group selection for CDC TRAIN. Select a Community of Practice/Group that aligns with your job role or work setting. Select **Continue**
- Confirm your selection by selecting the green button to confirm. If you are in a TRAIN state, you may be asked to select a group for the state.
- Make the best selection from the given choices and then select the **Confirm** button
- Once the selections is confirmed, select the blue Finish Creating Account button



## **Step 2: Complete User Profile**

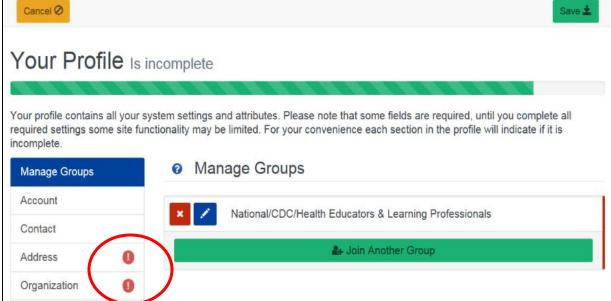
You can search CDC TRAIN for courses without all required information, but in order to register and take a course, you will need to complete your profile.

- **Select your name** in the top right corner
- Select Your Profile link in the top right corner to complete any required account information



CDC TRAIN

- Any required area of your profile to be completed will have a red exclamation mark next to it
- Select the exclamation mark to update each field
- Once you have completed each field, save the entry by selecting the Save button on the top right corner of the page
- Continue this action until all fields have been updated



Classic TRAIN

Your Profile

Log Out, ADMINISTRATOR C

Administrator

# **Step 3: Search for Training**

- Once you have created a CDC TRAIN account and you are logged in you will click on the magnifying glass at the top right side of the page.
- In the search bar type in the course you are looking for and hit enter
   For Example: Passport to Partner Services
- After you search for your course ex. passport to partner services in the search bar you will find the modules at the top of your search list.
- Click on the link and it will take you to all of the modules.

Link directly to modules used for the example: train.org/cdctrain/training\_plan/4299

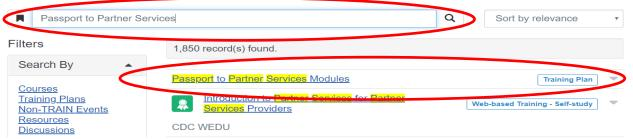


HOME COURSE CATALOG YOUR LEARNING CALENDAR RESOURCES DISCUSSIONS



HELP

Use this page to search for any course or document on the TRAIN Learning Network site. The results may be limited by any groups you have joined within TRAIN (see your profile for details).



### Passport to Partner Services Modules



The Passport to Partner Services online modules are for providers who conduct all aspects of Partner Services (PS), and they are designed for PS professionals of all experience levels. There are 14 online modules. Eight of these modules focus on key disease concepts: Infectious Disease and Human Anatomy, Syphilis, Chlamydia, Gonorrhea, Pelvic Inflammatory Disease (PID), HIV Infection and AIDS, Tuberculosis, and Hepatitis. The other six modules focus on core Partner Services skills: Introduction to Partner Services for PS Providers, Communication Skills, Interviewing (5 sub-units), Field Investigation and Notification, Referrals and Linkages to Care, and Syphilis Case Management and VCA.

#### ▼ Show More

ime	Completed Date	Score	Hours	Status
Unit 1-Infectious Disease and Human Anatomy			4h	Not Started
Unit 2-Syphilis			4h	Not Started
Unit 3-Chlamydial Infection			4h	Not Started
Unit 4-Gonorrhea			4h	Not Started
Unit 5-Pelvic Inflammatory Disease			4h	Not Started
Unit 6-HIV Infection and AIDS			4h	Not Started
Unit 7-Tuberculosis			4h	Not Started
Unit 8-Hepatitis			4h	Not Started
Introduction to Partner Services for Partner Services Providers			4h	Not Started
Communication Skills			6h	Not Started
Interviewing Module				Not Started
Field Investigation and Notification			12h	Not Started
Referrals and Linkage to Care			1h	Not Started
Syphilis Case Management and VCA			16h	Not Started