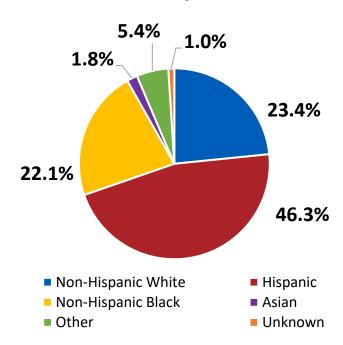
# Texas Motor-Vehicle Traffic Trauma Incidents Involving Children Ages Five and Under, 2021-2023



Between 2021 and 2023, 1,659 children ages five and under were involved in motor-vehicle traffic (MVT) incidents resulting in a trauma activation.

An injury that occurs on a roadway open to traffic for the purpose of vehicular travel is called a motor-vehicle traffic (MVT) trauma incident.

### MVT Trauma Incidents for Children Five Years and Under by Race and Ethnicity



Hispanic children five and under were involved in nearly half (46.3%) of MVT trauma incidents where a child was involved, followed by non-Hispanic Whites (23.4%) and non-Hispanic Blacks (22.1%).

### MVT Trauma Incidents Involving Children by Age Group



**25.4% Infants** (0-1 years)



**35.5% Toddlers** (2-3 years)



39.1%

**Preschoolers** (4-5 years)

## **MVT Trauma Incidents Involving Children by Sex**





**54.0%** of children involved in MVT traffic trauma incidents were **male**. **45.9%** were **female**.\*

\*The remaining 0.1% of this data were missing.

### **Hospital Designations**

Trauma centers provide comprehensive, multidisciplinary care for injured patients.



Most pediatric MVT trauma incident records (52.8%) were from Level I
Trauma Centers.\*

**Levels II, III, and IV**\*\* combined accounted for **40.9%**.

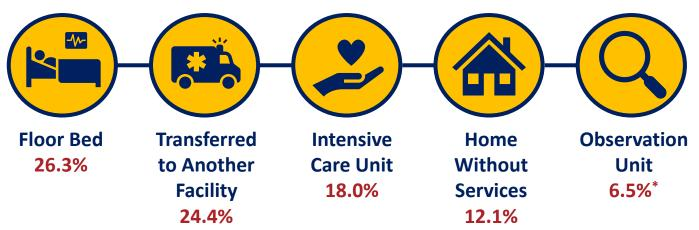
\*Level I Trauma Centers have pediatric specialty care, which is less likely for facilities noted with a lower designation level.

\*\*For more detailed information about each trauma level, visit: amtrauma.org/page/traumalevels



#### **Emergency Department Disposition**

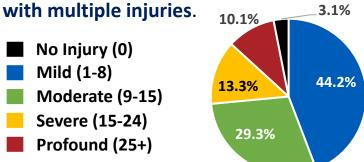
Refers to the outcome of an emergency department visit.



<sup>\*</sup>The data's remaining 12.7% include operating room, deceased, step-down unit, other, not applicable, or missing.

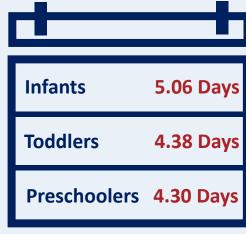
#### **Injury Severity Score (ISS)**

ISS is an anatomical scoring system that provides an **overall score for patients** 



#### **Average Length of Hospital Stay**

The average length of hospital stay following an MVT trauma incident for children ages **0 to 5 years** was **4.52 days**.



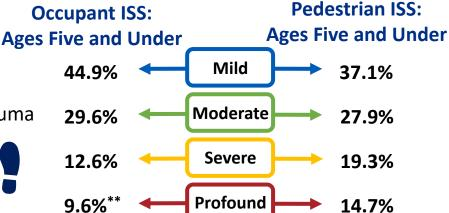
#### **Occupant vs Pedestrian Involvement in MVT Trauma Incidents**

MVT trauma incidents for children five and under involved **both vehicle occupants and pedestrians**.

**88.0%** of these MVT trauma incidents involved

vehicle occupants.

**12.0%** of these MVT trauma incidents involved **pedestrians**.



\*\*The remaining 3.3% (occupant) and 1.0% (pedestrian) were an ISS of 0. Learn more about ISS in the <a href="EMS">EMS</a> and <a href="Trauma Registries Data Quality Series">Trauma Registries Data Quality Series</a>.

#### Resources

- National Highway Traffic Safety Administration nhtsa.gov
- Texas Department of Transportation <u>txdot.gov/data-maps/crash-reports-records/motor-vehicle-crash-statistics/archive/2022-crash-statistics.html</u>
- DSHS Injury Prevention Unit, EMS and Trauma Registries dshs.texas.gov/injury-prevention/ems-trauma-registries