

Fentanyl-Related Deaths

Lisa Wyman, Director

Center for Health Statistics

Texas Department of State Health Services

Data Collection and Processing

Data Collection and Processing

Local Medical Examiners and Justices of the Peace

- Determine the cause of death.
- Electronically submit the cause-of-death literal text description to DSHS Vital Statistics using the Texas Electronic Vital Events Registrar (TxEVER) registration system.

U.S. Centers for Disease Control and Prevention

- Assigns ICD-10 classifications based on the cause-of-death literal text.
- Transmits ICD-10 codes back to the state.

- Performs analysis and reporting based on the ICD-10 codes assigned by CDC.
- DSHS does not determine causes of death.

Drug-Related Deaths

Determining Drug-Related Deaths

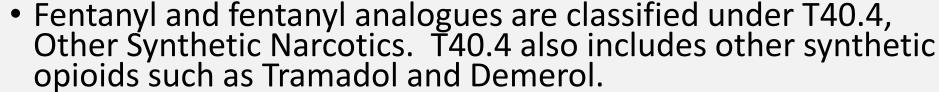
- Drug-poisoning deaths are identified by ICD—10 underlying cause-of-death codes to determine the intent of death:
 - X40—X44 (unintentional)
 - X60–X64 (suicide)
 - X85 (homicide)
 - Y10–Y14 (undetermined)



 Additional ICD-Codes are assigned based on specific drugs and/or drug types.

Determining Opioid-Related Drug Deaths

- Opioid-related fatalities are determined by using the following ICD-10 codes:
 - T40.0 Opium
 - T40.1 Heroin
 - T40.2 Other opioids [semi-synthetic]
 - T40.3 Methadone
 - T40.4 Other synthetic narcotics
 - T40.6 Other and unspecified narcotics





Determining Fentanyl-Related Drug Deaths

- There is no specific ICD-10 code for fentanyl.
- Fentanyl and fentanyl analogues are instead identified as records where 'Fentanyl' is listed in the literal cause-of-death fields on the death record.



Fentanyl-Related Deaths

Notes About the Data

- Death data for 2021 and 2022 are provisional.
 - Provisional statistics are tabulated based on data that are not yet edited and may be incomplete.
 - The following numbers are subject to change as these data are finalized.
- Additionally, 2022 data only covers the time period through mid-August.
- Data is presented by place of residence.
 - Residence: deaths where the decedent was a resident of Texas at the time of death but could have died anywhere.

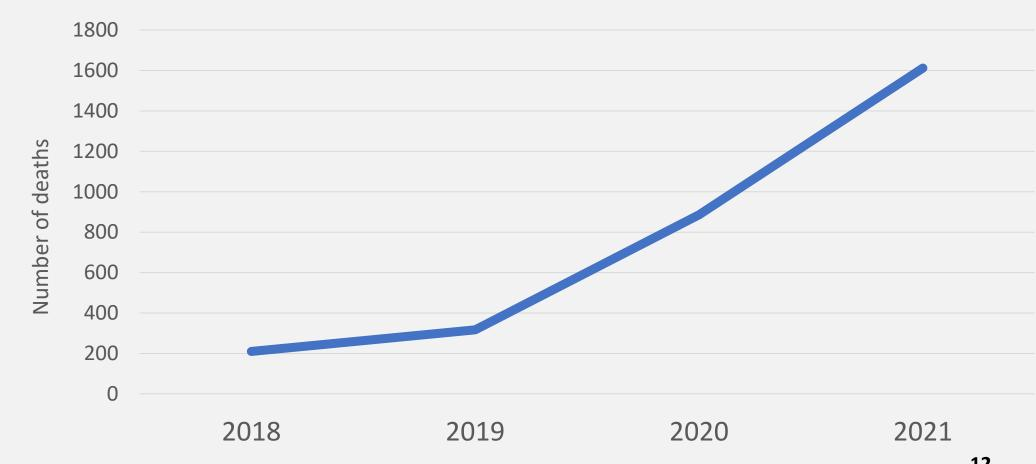


Percentage of Unintentional Synthetic Opioid Deaths Related to Fentanyl, 2018 through August 2022

	2018	2019	2020	2021	2022
Fentanyl	210	317	886	1612	842
related	(69%)	(83%)	(90%)	(95%)	(97%)
Fentanyl not related	94	64	95	80	28
	(31%)	(17%)	(10%)	(5%)	(3%)
Total deaths	304	381	981	1692	870

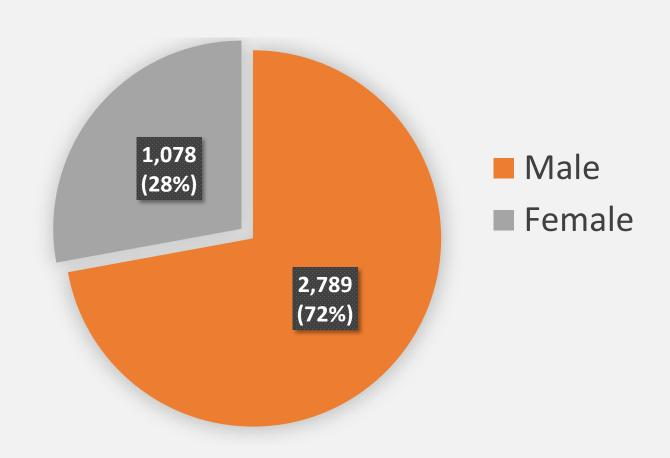


Unintentional Fentanyl-Related Deaths 2018 through 2021



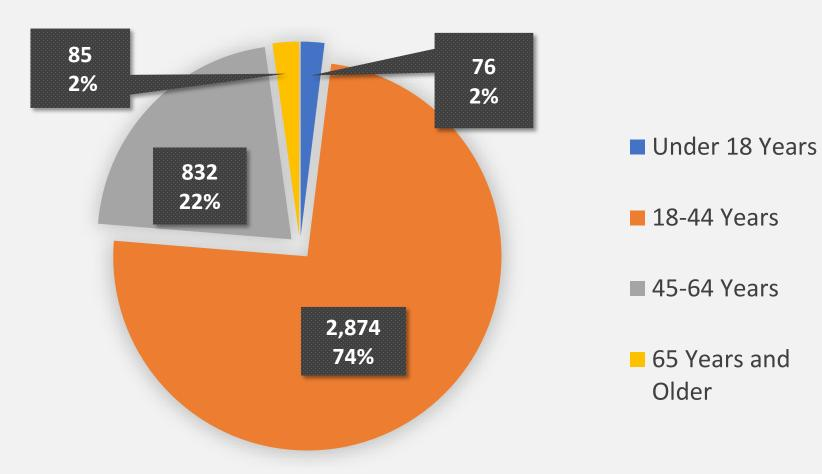


Unintentional Fentanyl-Related Deaths, 2018 - August 2022 by Sex





Unintentional Fentanyl-Related Deaths, 2018 - August 2022 by Age Group





Unintentional Fentanyl-Related Deaths Involving Other Drugs, 2018 through August 2022

	2018	2019	2020	2021	2022
Psychostimulants with Abuse Potential (T43.6)	27	66	227	557	312
	(8.5%)	(14.1%)	(17.4%)	(23.4%)	(25.9%)
Benzodiazepine (T42.4)	70	92	289	491	216
	(21.9%)	(19.6%)	(22.2%)	(20.6%)	(17.9%)
Cocaine (T40.5)	52	90	218	392	203
	(16.3%)	(19.2%)	(16.7%)	(16.4%)	(16.8%)
Other drugs	124	141	277	507	248
	(38.9%)	(30.0%)	(21.2%)	(21.3%)	(20.6%)
No other drug	46	80	293	437	226
	(14.4%)	(17.1%)	(22.5%)	(18.3%)	(18.8%)



Thank you!

