# Texas Motor Vehicle Crashes

in children younger than 15 years old



**46.2%** of people killed in a motor vehicle were **not restrained** at the time of the crash.



1 reportable crash occurred every minute.



1 person was injured every 2 minutes.



1 person was killed every 2 hours.

Texas Department of Transportation (TxDOT) 2021 Texas Motor Vehicle Crashes



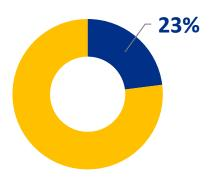
In 2020, 1,501 children died in the U.S. in a motor vehicle crash. Of those, 150 were children in Texas.

Most fatalities (41.1 %) were children ages 10-14.

WISQARS 2020 Motor Vehicle Traffic Deaths

#### **Overall Restraint Use**

For children ages 0-15, 23% were completely unrestrained at the time of the crash.



Injury Prevention Unit EMS, Trauma, and TxDOT CRIS 2019-2020 linkage

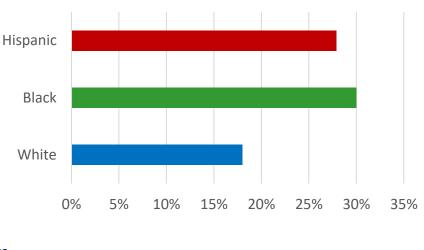




## **Texas Motor Vehicle Crashes** in children younger than 15 years old

#### **Non-Restraint Percentage by Race and Ethnicity**

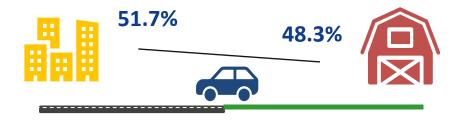
More **Hispanic** and **Black** children were unrestrained when compared to White children (27.9% and 30% compared to 18%).



■ White ■ Black ■ Hispanic

Injury Prevention Unit EMS, Trauma, and TxDOT CRIS 2019-2020 linkage

### Urban vs. Rural **Motor Vehicle Crash Injuries**



Injury Prevention Unit EMS, Trauma, and TxDOT CRIS 2019-2020 linkage

More crashes occurred in urban areas (51.7%) vs. rural areas (48.3%).

But more rural injuries (42.1%) were considered disabling compared to urban areas (33.6%).

#### Resources

DSHS Safe Riders dshs.texas.gov/injury-prevention/safe-riders National Highway Traffic Safety Administration nhtsa.gov/ Texas Department of Transportation txdot.gov/

American Academy of Pediatrics Child Safety Seat Information Child Passenger Safety | Pediatrics | American Academy of Pediatrics (aap.org)

Safe Kids Worldwide safekids.org/