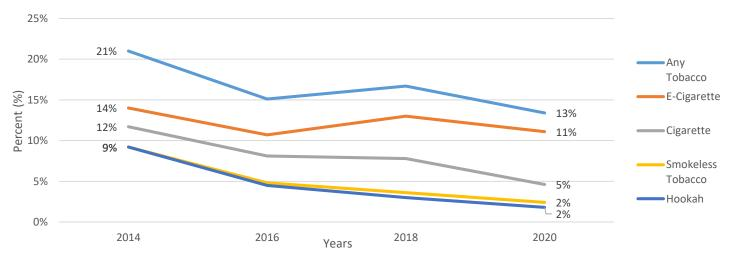


The Texas Youth Tobacco Survey (YTS) is a school-based survey that collects tobacco-related information from students in grades six through 12. All school districts in the Tobacco Prevention and Control Coalition service areas were invited to participate, as well as a statewide representative sample of 200 Texas public schools. The results help stakeholders better understand the youth they serve and design programs to meet their needs.

### **Prevalence Rates**

## **Tobacco Use Trends (Past 30 Days)**

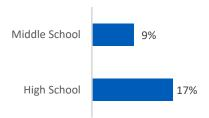
Tobacco use rates among youth are decreasing, from 21% in 2014 to 13% in 2020.



# **Any Tobacco Use Rates (Past 30 Days)**

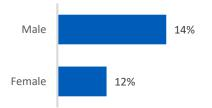
## **By School Level**

Youth tobacco use rates increase with grade level.



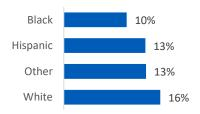
#### **By Sex**

Youth tobacco use rates are higher among males compared to females.



# By Race/Ethnicity

Youth tobacco use rates are lower in Black youth compared to youth of other race/ethnicities.

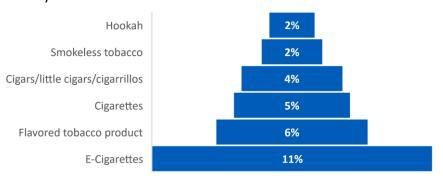


<sup>&</sup>quot;Youth" refers to students in grades six -12.

<sup>&</sup>quot;Any tobacco" includes chewing tobacco, snuff, dip, cigars/little cigars/cigarillos, hookahs, water pipes, electronic cigarettes and cigarettes.

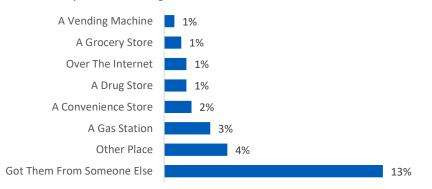
#### **Tobacco Use**

**11%** of youth used E-cigarettes on at least 1 day during the past 30 days.



### **Access to Tobacco Products**

In the past 30 days, **13**% of youth who used tobacco did not buy their own product, but got them from someone else.



### **Tobacco Prevention and Control**

### **Prevention Education**

During the 2019-2020 school year, 64% of youth said that what they learned in school helped them feel okay with saying "no" to friends who offered tobacco products.

In the past year, **48%** of parents or guardians sometimes, often, or very often discussed the dangers of tobacco use with youth.

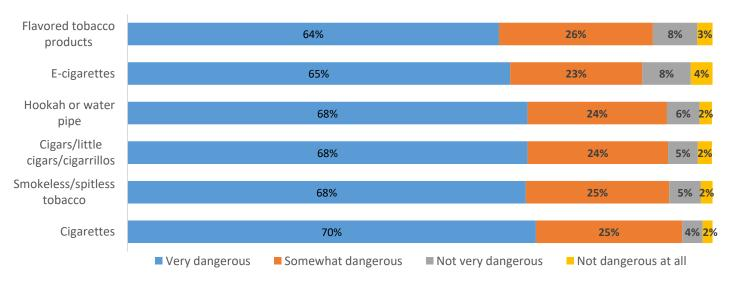
In the past year, **33**% of youth talked about the dangers of tobacco with a doctor or with someone in a doctor's office and **22**% in a dentist or with someone in a dentist office.

#### Secondhand Smoke

In the past week, **26%** of youth were in the same room as a smoker.

## **Risk Perception**

Among all tobacco products, youth perceived E-cigarettes to be the least harmful.



Data Source: Texas Youth Tobacco Survey (YTS), 2014-2020, Texas A&M University, College Station, TX

\*During 2019-2020 school year, schools across Texas were closed from early March through the rest of the school year due to COVID-19 pandemic. Therefore, many Coalition Districts and State Schools were unable to complete the survey.

